
Architecture 324 Structures II

Wood Design Properties

- Dimensioned Sizes
- · Moisture and Drying
- Grading
- Engineered Wood Products



University of Michigan, TCAUP

Structures II

Slide 1 of 19

SIZE NOMINCLATURE

Full Sawn

- The size delivered is the full nominal size
- · Not generally available

Rough Sawn

- Rough sawn condition with no surface
 planing
- Because no surfaces are planed, sizes are approximately 1/8" larger than S4S

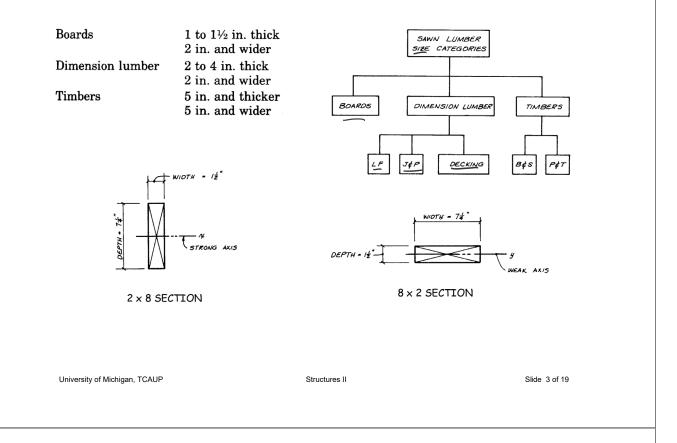
Dressed

- The size after shrinkage from drying and surface planing
- Typically dressed on all 4 sides S4S

Full Sawn 2 x 4 Rough Sawn ~ 1 3/4 x 3 3/4 Dressed S4S 1 1/2 x 3 1/2



SIZE CATAGORIES



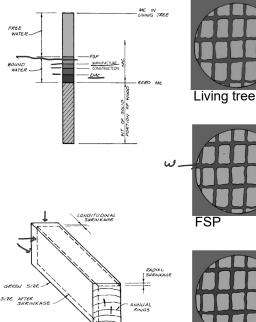
SIZE CATAGORIES

			Nomina	l dimensions		
	Symbol	Name	Thickness	Width	Examples of sizes $2 \times 2, 2 \times 4, 4 \times 4$	
	LF	Light Framing and	2 to 4 in.	2 to 4 in.		
	SLF	Structural Light Framing				
	SJ&P	Structural Joist and Plank	2 to 4 in.	5 in. and wider	$\underbrace{ rac{2 imes 6, 2 imes 14}{4 imes 10}}$	
		Stud	2 to 4 in. -	2 to 6 in.	$2 \times 4, 2 \times 6, \underline{4 \times 6}$ (lengths limited to 10 ft and shorter)	
		Decking*	2 to 4 in.	4 in. and wider	2 imes 4, 2 imes 8, 4 imes 6	
n K P	B&S	Beams and Stringers	5 in. and thicker	More than <u>2</u> in. greater than thickness	$6 \times 10, 6 \times 14, 12 \times 16$	
LBK P	P&T	Posts and Timbers	5 in. and thicker	Not more than 2 in. greater than thickness	$6 \times 6, 6 \times 8, 12 \times 14$	

*Decking is normally stressed about its minor axis. In this book, all other bending members are assumed to be stressed about the major axis of the cross section, unless otherwise noted.

Moisture Content

- MC = %water to oven dry wood
- In a living tree, MC can be 200%
- · "free water" is contained in cell cavity
- "bound water" is within the cell wall
- Fiber Saturation Point (FSP) is the MC at 0% free and 100% bound water FSP is about 30%
- Equilibrium Moisture Content (EMC) is reached in service





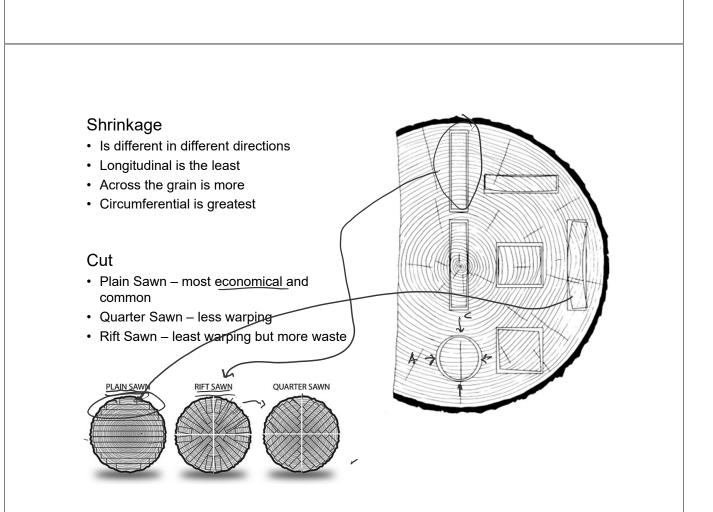
- Shrinkage begins once MC<FSP
- · Shrinkage is not the same in each direction
- · Uncontrolled shrinkage results in splits



University of Michigan, TCAUP

Wood Structures

Slide 5/18



Yard Dry

- · Initial free water is removed
- stacked separated by 1" stickers
- · Air dried outdoors or under cover
- · Dry rate depends on humidity and circulation
- Coating ends reduces splitting
- Takes ~ weeks to months

Kiln Dry - KD


- Enclosed in humidity controlled chamber
- · Introduction of controlled heat
- Air circulation
- Dried to < %18

Heat Treated - HT

- temperature raised to 53° C (127° F) for 30 min.
- kills organisms
- · requirement for imports

University of Michigan, TCAUP

Structures II





GRADING

Visual Grading

Each member is assessed for visual defects. (splits, knots, density, etc.)

Machine Evaluated Lumber (MEL)

Each member is assessed for density using x-ray technology.

Machine Stress Rated (MSR)

Each member is stressed by running it through rollers which measure the deflection and stiffness. The E modulus in bending can be calculated from the deflection.






GROWTH CHARACTERISTICS

Annual Rings

- <u>Latewood</u> is denser and stronger than <u>earlywood</u>.
- Sapwood is the actively living part of the tree. It is younger and transports water more readily than heartwood. The strength of the two is about the same.
- Density can be gauged visually by noting the % of latewood to earlywood

Knots

- Knots result from tree branches
- Knots weaken the member and effect the grading



University of Michigan, TCAUP

Structures II


Scou


FASTER

Slide 9 of 19

Checks, Shakes and Splits

- All three are defects which weaken the wood
- Checks and splits are seasoning defects
- **Shakes** result from stress in the growing tree





Slope of Grain

- The slope of the grain is taken in relation to the long edge of the member
- It is measured as a ratio e.g. 1" in <u>8</u>"
- Increase in slope lowers the strength of the member

University of Michigan, TCAUP

Structures II

Slide 11 of 19

Engineered Wood Products

BRST


Glulam

- Glue laminated lumber
- Stress rated and graded
- Parallel grain
- Different finish grades
- Standard widths and lams
- Straight or curved
- Size limit by transportation
 BEST
- Stock or custom dimensions

Table 5.1.3Net Finished Widths of
Structural Glued
Laminated Timbers

		2	5	631	8-1/2	10.1/				
Width (in.)	Southern Pine									
Net Finished -	2-1/2	3-1/8	5-1/8	6-3/4	8-3/4	10-3⁄4	12-1/4	14-1/4		
Minimum	Western Species									
Nominal Width (in.)	3	4	6	8	10	12	14	16		





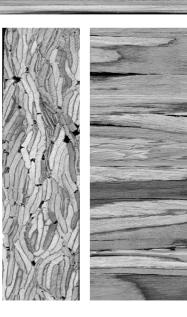




Structural Composite Lumber

- Laminated Veneer Lumber (LVL)
 Veneer ≤ ¼"
- Parallel Strand Lumber (PSL)
 - Strand thickness ≤ ¼"
- Specifications per manufacturer





University of Michigan, TCAUP

Wood Structural Panels

- Plywood cross laminated wood veneer panels pressed and glued.
- Oriented Strand Board (OSB) cross laminated layers of wood strands or wafers, compressed and glued
- Composite Panel wood veneer and reconstituted wood based material



University of Michigan, TCAUP

Structures II

Slide 15 of 19

Engineered Wood Products

Wood Structural Panels

Cross Laminated Timber (CLT) – cross laminated wood panels using at least three layers of boards or dimensioned lumber pressed and glued together. Thickness of layers varies from 5/8 inch to 2.0 inches. The width to pieces may vary from 2.4 to 9.5 inches. Panels are produced in different widths – commonly: 2 ft., 4 ft., 8 ft., 10 ft. and up to 60 ft. length.





Wood Structural Panels - CLT



Brock Commons Tallwood House, 18 stories, 2017 Slide 17 of 19

University of Michigan, TCAUP

Structures II

Engineered Wood Products

Wood Structural Panels - CLT









InHabitat in Portland - 8 stories, 85 ft tall, 14 units

University of Michigan, TCAUP

Wood Structural Panels - CLT



Ascent in Milwaukee – 25 stories, 284 ft, tallest in the world.



University of Michigan, TCAUP

Structures II

Slide 19 of 19